CIPHA NEWS

A weekly newsletter brought to you by CIPHA

VOL. 1, ISSUE 2

20 OCTOBER 2020

Please circulate this Newsletter to your colleagues.

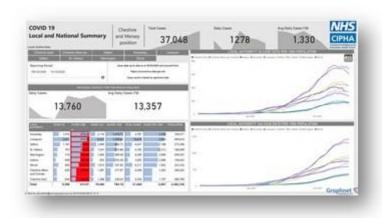
CIPHA is the Cheshire and Merseyside COVID-19 integrated data platform which will provide live data in the form of dashboards for clinical direct care and for Intelligence teams.

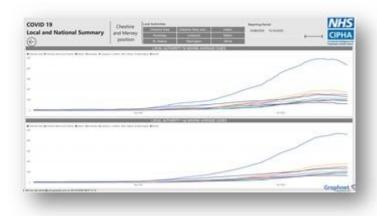
This data comes from Acute Trusts, General Practice, Community, Mental Health, Local Authority and 999,111 live data feeds.

The CIPHA platform is LIVE for user groups

Live Reports

COVID National & Sitrep








This report shows COVID cases, mortality and admissions. It compares trends over time and compares rates by different geographies and providers.

COVID Testing Report



This report shows numbers, rates, positivity rates of those testing positive. Also homes, schools and organisations that have had an outbreak against the national definitions.

Hospital Admission Report





This report shows the number of COVID admissions and bed availability in hospital trusts.

Reports Moving into Live this week

COVID Out of Hospital Capacity & Demand

This report shows capacity and demand for hospital, ready for discharge, care homes, domiciliary care, mental health and community providers.

COVID Test Results on Admission

This report will enable hospital trusts to access COVID test results for patients who are admitted into their hospital. The report works on the basis of a NHS number or name look up and returns any COVID results for that individual, if one exists.

Reports in Development and available in the coming weeks

COVID in Hospital Demand Prediction Tool (Manchester Model)

This report provides a short term prediction of in hospital COVID bed occupancy split by core and ICU beds.

COVID Monitoring & Tracking



This report shows cases, suspected cases and testing hotspots, with geographic and patient level drill down for those involved in the front line response.

Enhanced Case Finder

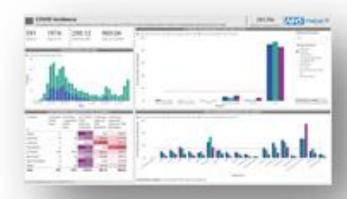
This report enables the ability to identify vulnerable cohorts of the population including those advised to shield, with the functionality to drill down to identify patients for targeting of direct care.

Flu Vaccination



This report shows flu vaccination invitation and uptake rates stratified by different characteristics including age, condition and deprivation, and BAME.

COVID Epidemiology



This report shows stratified cases, suspected cases, mortality and people receiving tests by characteristics including age, condition, deprivation and BAME, and over time.

Clinical Outcomes Radar



Access to Reports

Date	Users
w/c 19 October 2020	Access for GPs and Local Authority teams will be rolled
	out.

We will be writing to on board GP Practices this week. Each Practice will be asked to provide details for any user they wish to have access to the CIPHA reports. We will require that this information is returned by 30 October.

Contact us: CIPHA@merseycare.nhs.uk